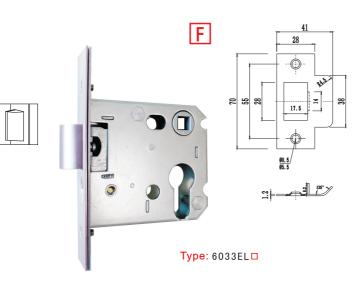
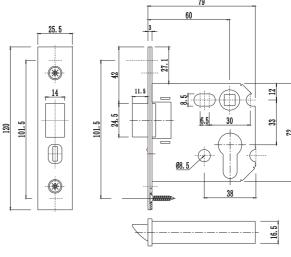
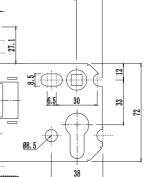
Features

- For wooden or steel doors
- Optional for non-rebated doors
- Suitable for fire and smoke protection doors
- Prepared for profile cylinders
- With key action







O Reverse left/right hand

Technical data

Follower 8X8mm Distance 33 mm Backset 60mm

Forend

Type square ends

Thickness double forend 1.5mm+1.5mm

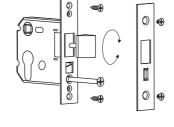
Width 25.4 mm

Forend finish

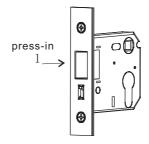
Stainless steel SSS PSS PVD

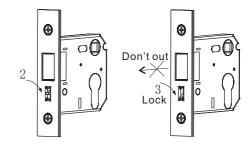
Accessories

- Striking plate
- Pocket
- o fixing screws



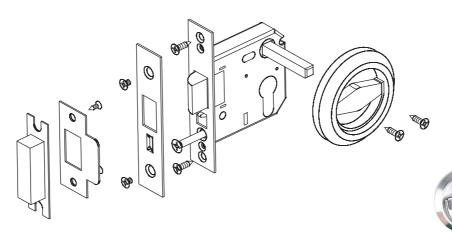
Lock latch bolt







Configuration 1



Features

The flush ring handle retracts the spindle and latchbolt

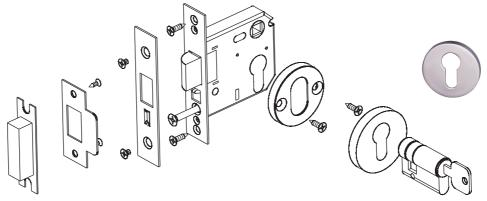


Follower 8X8



PZ = Profile cylinder (DIN 18252)

Configuration 2



The cylinder retracts the latchbolt